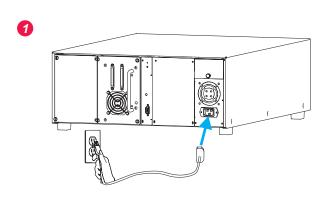
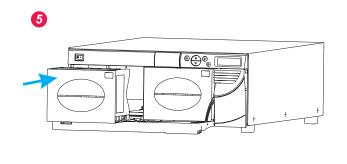
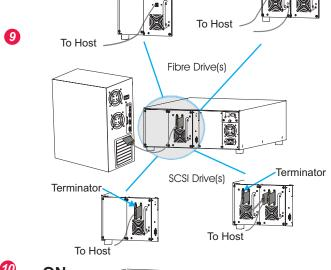
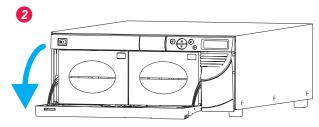
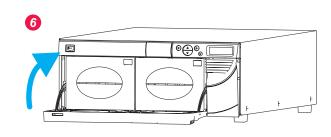
Scalar 24 Quick Start Guide

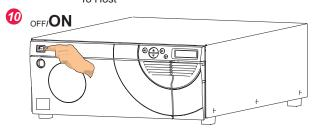


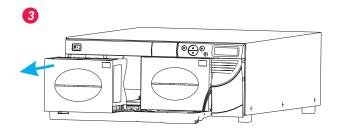


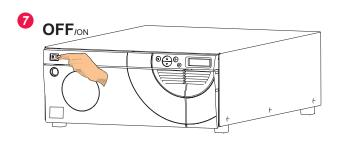




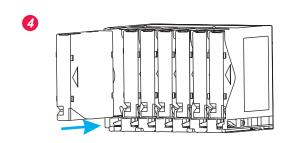














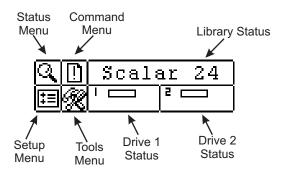


12





Selected Indicators and Controls



Refer to the Operation section of the Scalar 24 *Installation and Operation Guide* for complete descriptions of special symbols and messages that can be displayed on the Operator Panel.

For the latest OS drivers and patches, visit technical support at www.adic.com, or call the ADIC Technical Assistance Center (ATAC) at 800.827.3822 (U.S.) or 00.800.9999.3822 (international).

Keypad



- Press LEFT arrow to navigate the menu to the left.
- Press RIGHT arrow to navigate the menu to the right.
- Press UP arrow to increase a value.

 Press DOWN arrow to decrease a value.
- Press ACTION key to execute the current menu option.